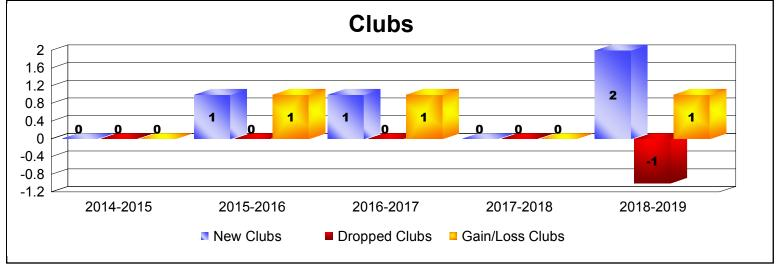
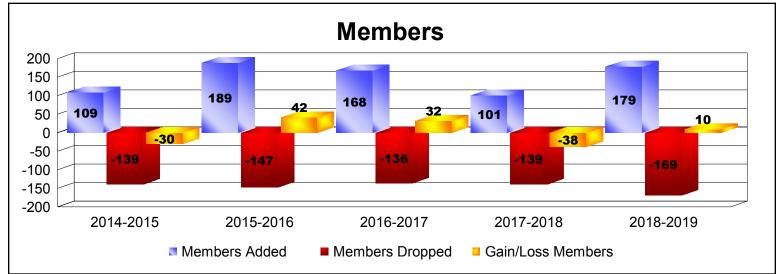
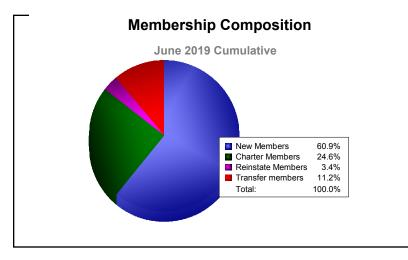
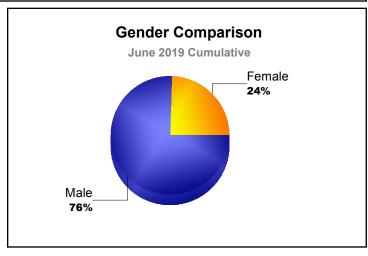
District 103NIE As of June 2019 Cumulative

Year	New Clubs	Dropped Clubs	Gain/ Loss Clubs	New Members	Charter Members	Reinstate Members	Transfer Members	Total Member Added	Total Members Dropped	Gain/ Loss Members
2014-2015	0	0	0	90	0	10	9	109	-139	-30
2015-2016	1	0	1	143	22	6	18	189	-147	42
2016-2017	1	0	1	130	21	5	12	168	-136	32
2017-2018	0	0	0	84	0	5	12	101	-139	-38
2018-2019	2	-1	1	109	44	6	20	179	-169	10
Average	1	0	1	111	17	6	14	149	-146	3









MBR0065 Page 1 of 1 10/3/2019 3:07:52PM